300 Series





Appreciate All the Comforts of Your Home with a Premium Vinyl Sliding Patio Door

300 Series Sliding Patio Door Features



STANDARD FEATURES:

- Multi-point locking hardware
- Welded sash
- Welded frame
- Knock down frame available
- Internal weep system
- Plated steel adjustable tandem rollers, lock and striker
- Keyed lock cylinder
- Field Reversible
- XO, OX configurations
- Three lights accomplished
 with mull applied flanker
- 12 gauge steel reinforcing
- Accommodates 1" glazing
- Dual seal weatherstripping
- Exterior glazed
- Integral screen track
- Vinyl threshold cover
- Flexible PVC bumpers
- AAMA approved PVC lineal certification
- Sliding screen standard

OPTIONAL FEATURES:

- Brass, Satin Nickle hardware
- Various glass aesthetics
- Blinds between Glass (5, 6 and 9')




Vinyl threshold cover



Stainless steel roller



Security kick lock



Optional SDL Grids.

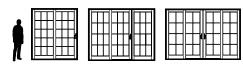




Sculpted Grids

True 3 and 4 Panel Doors:

- Standard widths are 5', 6', 8', 9' (3 panel) 12' (3 and 4 panel)
- Standard height is 79.5"





300 Series Sliding Patio Door Finish Options

HARDWARE STYLE & FINISH OPTIONS:

The elegant hardware style of the 2200 Patio Door Collection handles are available in 4 optional finishes and standard white to enhance any style architecture.





Satin Nickel Finish



Finish

Standard Hardware Design



Bright Brass Finish



Tan Finish

Tan

Standard

Bright Brass

Optional

Oil Rubbed

Bronze Optional

Standard and Optional

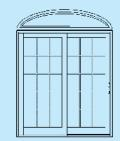
Hardware Finishes

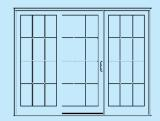
Crème White

Standard

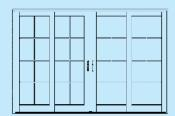
Satin Nickel

Optional









Standard Solid Vinyl Colors

Tan Finish


Standard

Crème White

Crème White

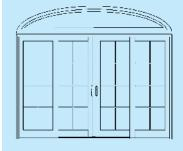
Optional Interior/Exterior Laminates

- Bronze/Black Exterior available on Crème White Interior (only)
- Oak/Cherry Interior available on Crème White or Tan Exterior (only)



Crème White Finish

Standard



Printed color will vary slightly from actual color. Always refer to actual color samples before making color selections.

300 Series Sliding Patio Door

Duralite[™]



Duralite[™] Spacer System

To ensure your home will be comfortable during the intense heat of summer and the frigid winds of winter upgrade your new windows and doors to our high performance glass package with Duralite[™].

- Lowest conductivity warm edge spacer
- Improved condensation resistance
- Superior argon gas retention
- Unique patented design
- Exceeds ENERGY STAR requirements

Value

The 300 Series Patio Door represents state of the art design in window systems, among the most advanced in the industry. We offer styles and options to fit any architectural requirements – both contemporary and classic. We build to a quality level achieved from years of experience and back it with our Lifetime LimitedWarranty.





Slocomb Windows & Doors, Inc. 767 Sans Souci Parkway • Hanover TWP, PA 18706 • Phone: 570-825-3675 For a complete list of product lines, details, and options, visit our website - www.slocombwindows.com

Glass Packages

Insulating glass maintains comfort, saves energy, and reduces outside noise. The 300 Series Patio Door insulating glass is made with the following high quality elements.

- Standard Double Strength Glass
- Standard Tempered Safety Glass
- Optional Low E Glass with Argon gas

Comfort

Choosing windows for your home requires consideration of the light and ventilation desired; both the interior and exterior appearance; the ease with which you can maintain, clean and use everyday; plus their energy performance and sound protection. The 300 Series Patio Door can satisfy all of these requirements but, most of all our windows are designed and built to enhance the comfort and value that you associate with your home.

